### 10es journées du GDR 3544 « Sciences du bois » - Montpellier, 17-19 novembre 2021

# Comparison in extractives chemical signatures between branch, knot and bark fractions from forestry and agroforestry walnut trees

<u>HEIM Lucie<sup>1,2,3</sup></u>, DODELER Roxane<sup>1,2,3</sup>, BRANCHERIAU Loïc<sup>1,2</sup>, MARCHAL Remy<sup>3</sup>, BOUTAHAR Nabila<sup>1,2</sup>, LOTTE Sylvain<sup>1,2</sup>, DUMARÇAY Stéphane<sup>4</sup>, GERARDIN Philippe<sup>4</sup>, CANDELIER Kevin<sup>1,2\*</sup>

> <sup>1</sup> CIRAD, Research Unit BioWooEB, 34000, Montpellier, France. <sup>2</sup> BioWooEB, Univ. Montpellier, CIRAD, Montpellier, France.

<sup>3</sup> Arts et Metiers Institute of Technology, LABOMAP, HESAM University F-71250, Cluny, France.

<sup>4</sup> Université de Lorraine, Institut National de Recherche pour l'Agriculture, l'Alimentation et l'Environnement, Laboratoire d'Etudes et de Recherche sur le Matériau Bois, Nancy, France lucie.heim@ensam.eu

Mots clefs : Agroforestry; Bark; Branches; Extractives; Knot; LC-MS; NIRS; Walnut.

### Introduction

Walnut agroforestry systems require regular tree pruning, generating a large volume of biomass residues. These agro-forest wastes are today mainly valorized as wood-energy, Ramial Chipped Wood (RCW) or as animal litter (Terrasse et al. 2021). However, walnut is recognized as a rich source of different extractives compounds, which could be recovered as valuable chemicals. In the Framework of the Agrobranch project (Ademe, Graine, 2018-2022), this study aims to improve the knowledge about the composition of the water and ethanol extractives contents of wood, knot and bark fractions from walnut branches, harvested in agroforestry (AF) and forestry control (FC) systems. LC-MS analyses were carried out to identify the chemical composition between all the sample modalities. Additionally, all samples were analyzed by NIR-Spectroscopy with the aim of developing a fast system to assess the branch wood properties from agroforestry and forestry walnut branches, knots and bark wood fractions.

#### Materials and methods

The experiment was carried out at the Restinclières farm in southern France ( $43^{\circ}420$  N,  $3^{\circ}510$  E and elevation 61 m). The two plots with 25 years old walnuts, an Agroforestry plot (AF, with 140 walnuts) and a Forestry Control plot (FC, with 235 walnuts), are presented in Figure 1. As specified in Figure 1, two hybrid walnut (*Juglans nigra* × *Juglans regia*) trees were sampled from agroforestry (AF) and forestry control (FC) plots.



Fig.1: Walnut trees selection in the Agroforestry (AF) and Forestry Control (FC) plots at the Restinclières farm in southern France.

#### 10es journées du GDR 3544 « Sciences du bois » - Montpellier, 17-19 novembre 2021

The detailed sampling of Figure 2 is presented for one studied tree. A similar samples repartition was performed for each trunk and branches from AF and FC plots. So, the total number of samples, including branch and trunk wood, knot wood and bark, used for this study is 195. All of these 195 wood samples were ground in powder (0.2 mm and 0.5 mm) before analyses by NIR-Spectroscopy [MicroNIR OnSite-W, VIAVI Solutions Inc.]. Then all samples were extracted with successives sohxlet extraction process using water and ethanol [32221-M; HoneyWell, Germany] solvents. For each extraction step, the extractives rates were determined. Finally, only a representative selection of 14 Ethanol-extracted samples were characterized by LC-MS analyses [Shimadzu LC-20A ultra-HPLC system, Kyoto, Japan].

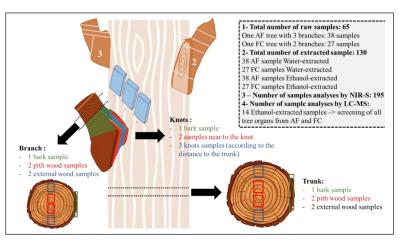


Fig.2: Sampling, processing and selection of wood samples.

#### **Results and Discussions**

Extractives contents of AF and FC specimens are not significantly different for branch, knot and bark. However, PLS-DA models developed with NIRS measurements showed that chemical differences exist between AF and FC samples, and these differences in composition (even low) is sufficient to distinguish wood-knots and bark specimens from different forestry systems. Figure 3 highlighted that PLS-DA models based on treated NIR signatures are efficient for classifying walnut wood specimens from forest control (FC) and agroforestry plots (AF).

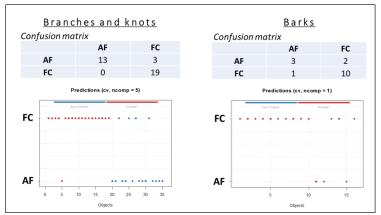


Fig.3: Discriminant analyses (PLS-DA) classifying un-extracted branch, bark and knots samples from AF and FC.

#### 10es journées du GDR 3544 « Sciences du bois » - Montpellier, 17-19 novembre 2021

For both forestry systems, branch and knot extractive contents are significantly lower than those of bark specimens. These results are confirmed by the Principal Component Analyses (PCA) highlighting that the chemical composition of branch and knot woods are similar to each other and very different compared to those of bark samples (Figure 4).

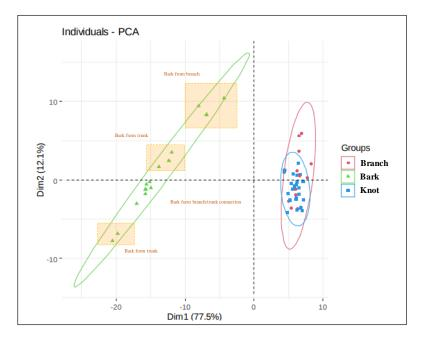


Fig.4: Individuals graph of a PCA led on the branch, knot and bark wood fractions (before extraction) of walnut tree from forestry and agroforestry systems.

LC-MS analyses highlighted that main components of ethanol-extracts of AF and FC branch wood were lignans following by sterols and flavonoids. Ethanol-extracts from knots specimens are mainly composed by lignans following by polyphenols, polyssacharides and flavonoid compounds. Finally, ethanol-extracts from bark specimens are mainly represented by flavonoids components following by polyphenols and sterols. In addition, the chemical composition of ethanol-extracts of bark samples depends on the bark position in the tree: branch, branch-trunk junction and trunk. The ethanol-extractives chemical compositions of branch and knot woods were slightly different for AF and FC samples. Whereas their difference in chemical composition between AF bark and FC bark were most marked, specifically concerning the flavonoids compounds.

Chemical compounds	Scheme	Molar Weight (g.mol <sup>-1</sup> )	Presence in ethanol-extracted samples*				Types Of
			Modality	Branch	Knot	Bark	Compounds
Malic acid	но с он	134	AF	-		-	carboxylic acids
			FC	-	Ø	-	
Gallic acid	но-сн	170	AF	ø	+	-	Phenolic acids
			FC	Ø	+	-	
Syringic acid		198	AF	ø	ø	++	Phenolic acids
			FC	Ø	Ø	++	
Sakuranetin		286	AF	ø	ø	++	Flavonoïds
			FC	Ø	Ø	++	
Quercetin	HOLE THE CHI	302	AF	+	+	++	Flavonoïds
			FC	+	+	+	
Rhamnetin	HCCC C C C C C C C C C C C C C C C C C	316	AF	-	+	Ø	Flavonoïds
			FC	-	Ø	++	
3,7- diméthylquercetin		330	AF		-	+	Flavonoïds
			FC	-	+	Ø	
Mono-O-galloyl- glucose	HO HO CH CH CH	332	AF	-	+	-	Phenolic acids glycoconjugate
			FC	-	+	-	
Balanophonin	о~~~ССС-С-он	356	AF	ø	+	Ø	Lignans
			FC	Ø	+	Ø	
Secoisolariciresinol		362	AF	++	++	Ø	Lignans
			FC	++	++	Ø	
Oleuropein- aglycone	ά. M	378	AF	ø	++	Ø	Phenolic acids
			FC	ø	++	Ø	
Quercitrin		448	AF	ø	ø	++	Flavonoïds
			FC	ø	ø	++	
Isoquercitrin		464	AF	ø	ø	+	Flavonoïds
			FC	ø	ø	+	
Campesterol		472	AF	+	ø	+	Sterols
			FC	+	ø	++	

## Tab. 1 : List of chemical compounds, identified by LC-MS analysis, present in the ethalolextracts from AF and FC branch, knot and bark fractions.

\* ++ present in high quantity; + present in medium quantity; - present in low quantity; -- present in trace; Ø absent.

# Conclusion

This study provides new knowledge on branch woods from agroforestry systems, which are still very under-studied at present. The results obtained make it possible to highlight the evolution and variability of the chemical characteristics of wood branches from agroforestry walnut wood compared to the same species grown in forestry systems.

## Acknowledgements

This work was take part from the AGROBRANCHE (2018-2021) project (Study of the valuation of branches in agroforestry for bio-based materials and green chemistry), financially supported by the French Environment & Energy Management Agency (ADEME). The authors also gratefully acknowledge the GDR 3544 "Science du Bois" for its financial support for the STSM attributed to Roxane Dodeler to carry out the LC-MS analyses at the LERMaB, University of Lorraine-Nancy. Finally, they thank the ANR (TreeTrace project ANR-17-CE10-0016-03) for funding the participation in the GDR Bois 2021.

#### References

Terrasse F, Brancheriau L, Marchal R, Boutahar N, Lotte S, Guibal D, Pignolet L, Candelier K (2021). Density, extractives and decay resistance variabilities within branch wood from four agroforestry hardwood species. iForest – Biogeosciences and Forestry, 14: 212-220.